

05/16/2016

page 1 of 3

**MODEL:** PJ-072C-SMT | **DESCRIPTION:** DC POWER JACK

#### **FEATURES**

- shielded
- low profile
- surface mount





## **SPECIFICATIONS**

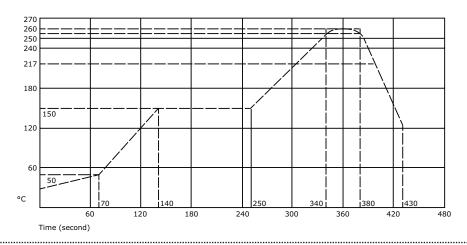
parameter	conditions/description	min	typ	max	units
rated input voltage			24		Vdc
rated input current				2	А
contact resistance <sup>1</sup>	between terminal and mating plug between terminal in a closed circuit			50 30	mΩ mΩ
insulation resistance	at 500 Vdc	100			MΩ
voltage withstand	at 50/60Hz for 1 minute			500	Vac
insertion/withdrawal force		0.3		3	kg
terminal strength	any direction for 10 seconds			500	g
operating temperature		-25		85	°C
life			5,000		cycles
flammability rating	UL94V-0				
RoHS	2011/65/EU				

Notes:

- 1. When measured at a current of less than 100 mA / 1 kHz 2. Add suffix "-TR" to the model number for tape & reel packaging

## **SOLDERABILITY**

parameter	conditions/description	min	typ	max	units
reflow soldering	see reflow profile	255	260	265	°C




CUI Inc | MODEL: PJ-072C-SMT | DESCRIPTION: DC POWER JACK

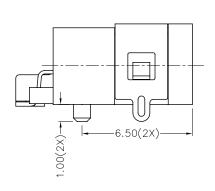
# **MECHANICAL DRAWING**

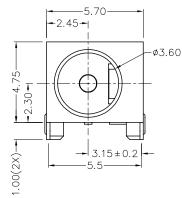
units: mm

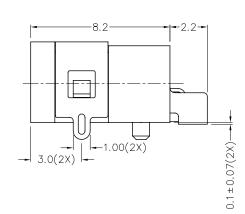
TOLERANCE:  $X.X \pm 0.2mm$  $X.XX \pm 0.1mm$  $X.XXX \pm 0.05mm$ 

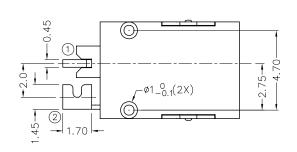


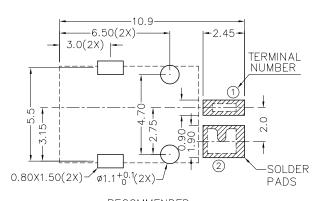
	MATERIAL	PLATING
terminal 1	copper alloy	gold (contact area) tin (remaining portion)
terminal 2	copper alloy	gold
shield	brass	nickel
plastic	PA6T	



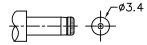








RECOMMENDED SOLDER PAD LAYOUT



MATING PLUG Jack Insertion Depth: 6.0mm

Schematic	
Model	Center Pin
PJ-072C-SMT	Ø1.0 mm

#### **REVISION HISTORY**

rev.	description	date
1.0	initial release	06/25/2012
1.01	added TR package option	11/28/2012
1.02	increased voltage rating	05/16/2016

The revision history provided is for informational purposes only and is believed to be accurate.



Headquarters 20050 SW 112th Ave. Tualatin, OR 97062 800.275.4899

Fax 503.612.2383 cui.com techsupport@cui.com

CUI offers a one (1) year limited warranty. Complete warranty information is listed on our website.

CUI reserves the right to make changes to the product at any time without notice. Information provided by CUI is believed to be accurate and reliable. However, no responsibility is assumed by CUI for its use, nor for any infringements of patents or other rights of third parties which may result from its use.